Streetworks

Norwood 2 Tulse Hill



EZIMITY LED PROJECT

FIND OUT MORE - GET INVOLVED


- twitter@streetworksN2T
- StreetWorks Norwood2Tulsehill
- ► hello@streetworks.london
- www.streetworks.london



Why a cooperative approach works



Our approach







Our approach

safe and easy fo all transport users to travel and that promotes strong

Greener and healthier

Better public transport

More trust in the Council

Internediate

Enhanced skills in the community, the

council and TFL

Better community space

Greater and more sustainable involvement of the

local community

More joined up spaces

Better and stronger partnerships

More cycling and walking

between residents, the council and TFL

Co-production activity

Engagement activity that is fun, transparent and inclusive, delivered using a range of activities and platforms.

Activity to 'green' the local area (and promote better air quality?)

> **Activities to** encourage positive use of space e.g. street piano, children's play area, buskers

Levering in of expert support e.g. sustainable travel expert

> **Encourage walking and** cycling through a range of appropriate events/activities and by making appropriate changes to the physical area covered by the project

An attractive and connected area which is safe and easy for people to travel to and through and which has active and healthy communities

A permanent change in way residents, the Council and TFL work together, both in the local area and more widely

Programme of skill development (formal training, shadowing, apprenticeships) for local residents based on a understanding of what they want



Local Engagement - Co-Design







Local Engagement / Comms





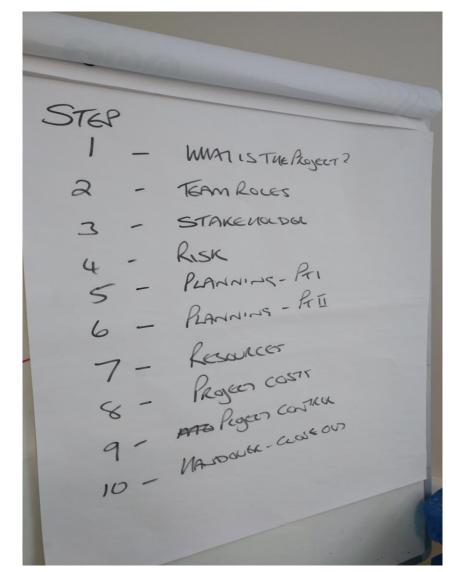


Elmgreen School - Designing





Collaborative Project Management













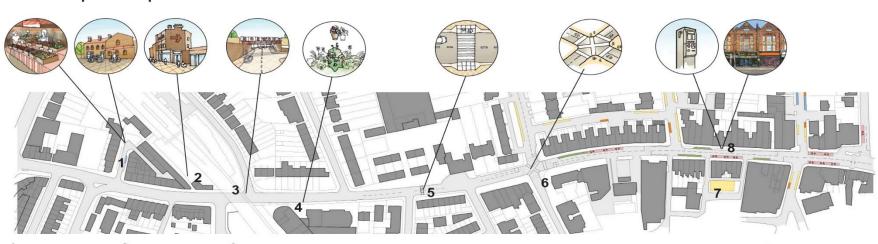
Norwood Road Design

Norwood Road Street Enhancements - August 2016 to Summer 2017

General improvements

- · New paving from West Norwood to Tulse Hill Rail Bridge
- · Raised pedestrian crossings on side-roads
- · Increased pavement widths and shorter crossings for side roads
- · New street furniture (benches, cycle stands)
- · New kerbs and tree pit edges in natural granite
- · York stone paving on Station Rise and at York Hill/Lancaster Road
- New tree planting where possible (depending on under-pavement ducts, cables and pipework)

Location-specific improvements:



Station Alleyway: Station Rise: · Widen pavement on north side · Increase area of public space Provide power/water for market · York stone and granite paving

· Upgrade entrance crossing

- Designed with Elm Green New paving and lighting
- · New front to the retaining wall · A poem by local artist · Reduce short-term parking bays
 - Jumbo graphics at entrance
- Railway bridge Planting + Benches
- Clean brick walls Planting trees where possible
- Improving air quality Possible redecoration? Providing sustainable drainage
 - New benches at key locations
- **Enhanced Crossing**
- Enlarging the crossing
- Creating a zebra if possible Widening of west pavement
- Narrowing Harpenden Rd junction
- York Hill/Lancaster Rd
- · Widening pavements
- · Reducing crossing length
- Diagonal crossings
 - · Crossing 'count downs' · York stone around junction

Waylett Place Parking

- New layout to increase capacity
- Better management of garages
- Improved pavements Better signage at entrance
- · Removal of perimeter fence
- Local pavement widening trial
- Temporary suspension of parking
- Temporary widening of east pavement
- · Review of impact on local traders
- · Review of feedback from local people · Permanent change if feedback positive





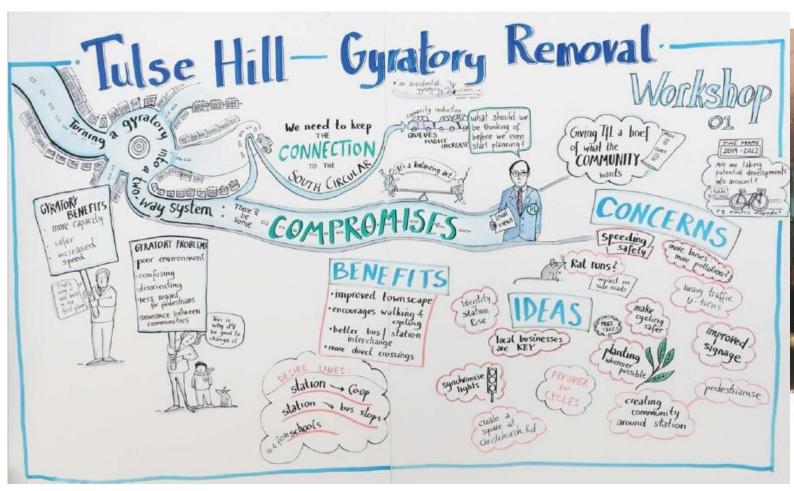
Norwood Road Design



- FEB 17- West side of Norwood Road from opposite Chatsworth Way to Lansdowne Hill & Leigham Vale to opposite Elmcourt Road (Approx 6 weeks construction)
- MAR 17- Waylett Place raised entrances & entrance into Aldridge Mews opposite Elmcourt Road (Approx 4 weeks construction)



Gyratory Workshops







Design

Tulse Hill Gyratory - East Arm Partial Closure





Design Competition Launch







Diagonal Crossing





Competition Guidelines

- 1. Categories
- ✓ Primary
- ✓ Secondary
- ✓ Post Secondary
- 2. Create your design
- 3. Submit via email or drop into our designated businesses before 4th June
- 4. Public voting opens
- 5. Winner announced September 2017



Open Discussions

Questions

- 1. Why is your topic important?
- 2. What do we want to achieve?
- 3. What do we need to do next?

Rules

- Respect everyone's views
- ✓ Your opinion counts
- ✓ Listen
- ✓ Capture what is said

